

How to replace a cabin air filter on Fiat Punto 188

Carry out replacement in the following order:



Replace the cabin filter on the Fiat Punto 188 at least once every six months, at the beginning of the spring and autumn seasons.





22



1.1




Remove the protective cover under the glove box.

2.1



Remove the cabin filter housing cover

23



www.autodoc.co.uk 1–4

How to replace a cabin air filter on Fiat Punto 188

3



Remove the cabin filter.

4



Install a new cabin filter according to the mark.

(i) AutoDoc recommends:

Follow the air flow direction arrow on the filter.

Don't try to clean and reuse the filter, it will affect the air cleaning quality in the cabin of the Fiat Punto 188.

Check out the correct location of the filter element. Do not skew.

5.1




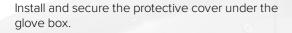
reinstall the cabin filter housing cover

www.autodoc.co.uk











We hope that this information have been useful for you!



Video tutorials

Watch our detailed video guides about your FIAT PUNTO 188 repair on our youtube channel. Watch video guides.




Highest quality interior air filters for your car PUNTO 188 are available on AutoDoc. Go to the website.



AUTODOC — TOP QUALITY AND AFFORDABLE CAR PARTS ONLINE













i Disclaimer:

The document contains only general recommendations that may be useful for you when you perform repair or replacement works. AutoDoc shall not be liable for any loss, injury, damage of property, acquired in the repair or replacement process due to incorrect usage or misinterpretation of the provided information.

AutoDoc shall not be liable for any possible mistakes and uncertainties in this guide. The information provided is for informative purposes only and cannot replace advice from specialists.

AutoDoc shall not be liable for incorrect or hazardous usage of equipment, tools and car parts. AutoDoc strongly recommends to be careful and observe the safety rules when performing repair or replacement works. Remember: usage of low quality auto parts does not guarantee you the appropriate level of road safety.

AUTODOC IN SOCIAL MEDIA













www.autodoc.co.uk 4–4