- AUTODOC CLUB

How to change serpentine belt on SEAT Toledo IV Hatchback (KG3) – replacement guide



SIMILAR VIDEO TUTORIAL



This video shows the replacement procedure of a similar car part on another vehicle

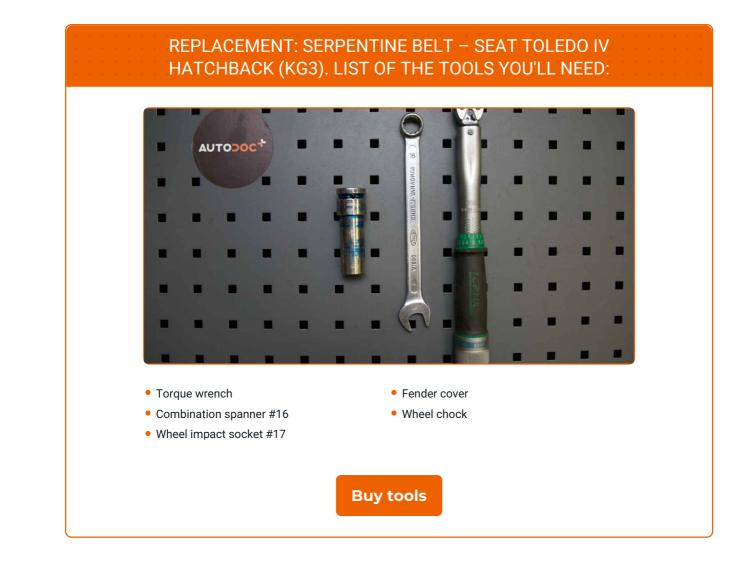
(i) Important!

This replacement procedure can be used for: SEAT Toledo IV Hatchback (KG3) 1.6 TDI

The steps may slightly vary depending on the car design.

This tutorial was created based on the replacement procedure for a similar car part on: VW Passat Saloon (362) 2.0 TDI



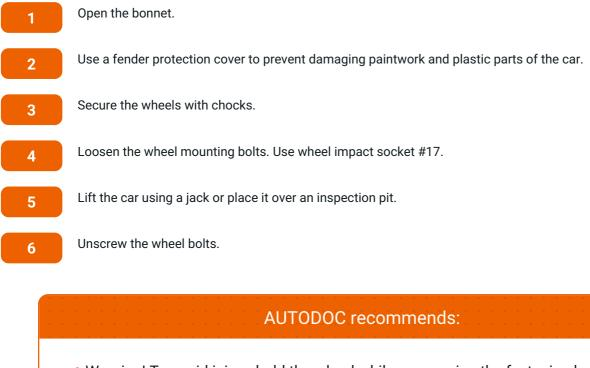




Replacement: serpentine belt – SEAT Toledo IV Hatchback (KG3). AUTODOC experts recommend:

• All work should be done with the engine stopped.

CARRY OUT REPLACEMENT IN THE FOLLOWING ORDER:



• Warning! To avoid injury, hold the wheel while unscrewing the fastening bolts. SEAT Toledo IV Hatchback (KG3)

Remove the wheel.

7



8

Pull aside the V-ribbed belt tensioner pulley. Use a combination spanner #16.



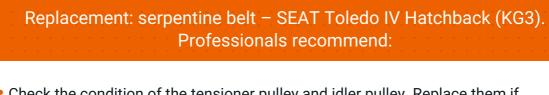
9

Remove the V-ribbed belt.



10

Return the tensioner pulley to its initial position. Use a combination spanner #16.



• Check the condition of the tensioner pulley and idler pulley. Replace them if necessary.

11

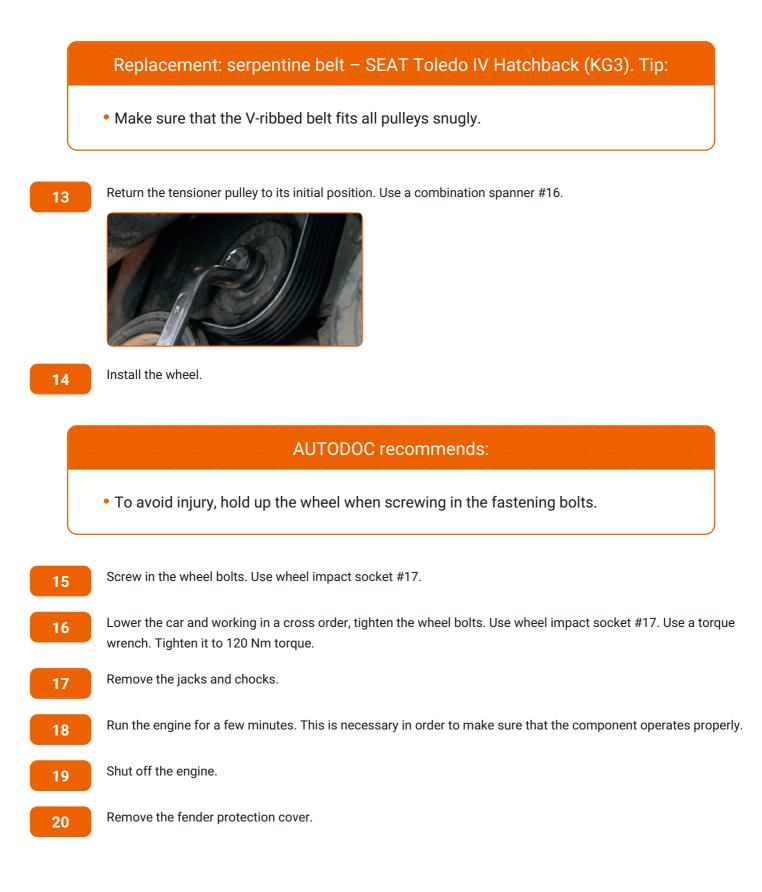
12

Pull aside the V-ribbed belt tensioner pulley. Use a combination spanner #16.

Install the V-ribbed belt.



AUTODOC CLUB





Close the hood.




VIEW MORE TUTORIALS

f

Ø



AUTODOC – TOP QUALITY AND AFFORDABLE CAR PARTS ONLINE



A GREAT SELECTION OF SPARE PARTS FOR YOUR CAR

SERPENTINE BELT: A WIDE SELECTION

i DISCLAIMER:

The document contains only general recommendations that may be useful for you when you perform repair or replacement work. AUTODOC shall not be liable for any loss, injury, damage of property occurring in the repair or replacement process due to incorrect use or misinterpretation of the provided information.

AUTODOC shall not be liable for any possible mistakes and uncertainties in this guide. The information provided is for information purposes only and cannot replace advice from specialists.

AUTODOC shall not be liable for incorrect or hazardous usage of equipment, tools and car parts. AUTODOC strongly recommends to be careful and observe the safety rules when performing repair or replacement works. Remember: usage of low quality auto parts does not guarantee you the appropriate level of road safety.

© Copyright 2022 – All the contents of this website, in particular texts, photographs and graphics, are protected by copyright. All rights, including reproduction, publication, editing and translation rights, are reserved by AUTODOC GmbH.