

How to change rear windshield wipers on MERCEDES-BENZ ML-Class (W166) – replacement guide





SIMILAR VIDEO TUTORIAL



This video shows the replacement procedure of a similar car part on another vehicle

i Important!

This replacement procedure can be used for:

MERCEDES-BENZ ML-Class (W166) ML 500 4-matic (166.073), MERCEDES-BENZ ML-Class (W166) ML 250 CDI / BlueTEC 4-matic (166.004, 166.003), MERCEDES-BENZ ML-Class (W166) ML 350 BlueTEC 4-matic (166.024), MERCEDES-BENZ ML-Class (W166) ML 350 4-matic (166.057), MERCEDES-BENZ ML-Class (W166) ML 350 CDI 4-matic (166.023), MERCEDES-BENZ ML-Class (W166) ML 63 AMG 4-matic (166.074), MERCEDES-BENZ ML-Class (W166) ML 400 4-matic (166.056), MERCEDES-BENZ ML-Class (W166) ML 300 4-matic (166.055)

The steps may slightly vary depending on the car design.

This tutorial was created based on the replacement procedure for a similar car part on: MERCEDES-BENZ B-Class (W245) B 200 (245.233)

CLUB.AUTODOC.CO.UK 1-6







AUTODOC recommends:

 Please note: all work on the car – MERCEDES-BENZ ML-Class (W166) – should be done with the engine switched off.

CARRY OUT REPLACEMENT IN THE FOLLOWING ORDER:

1 Prepare the new windscreen wipers.



Pull the wiper arm away from the glass surface until it stops.



3 Press the clip.



CLUB.AUTODOC.CO.UK 2-5









4

Remove the blade from the wiper arm.



Replacement: windshield wipers – MERCEDES-BENZ ML-Class (W166). AUTODOC recommends:

 When replacing the wiper blade, take caution to prevent the spring-loaded wiper arm from hitting the glass.

5

Install the new wiper blade and carefully press the wiper arm down to the glass.



Replacement: windshield wipers – MERCEDES-BENZ ML-Class (W166). AUTODOC experts recommend:

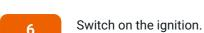
- Don't touch the wiper blade at the working rubber edge to prevent damage to the graphite coating.
- Ensure that the blade rubber strip fits tightly to the glass along the entire length.

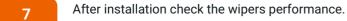
CLUB.AUTODOC.CO.UK 3-5
















VIEW MORE TUTORIALS

CLUB.AUTODOC.CO.UK 4-5





AUTODOC — TOP QUALITY AND AFFORDABLE CAR PARTS ONLINE



A GREAT SELECTION OF SPARE PARTS FOR YOUR CAR

WINDSHIELD WIPERS: A WIDE SELECTION

① DISCLAIMER:

The document contains only general recommendations that may be useful for you when you perform repair or replacement work. AUTODOC shall not be liable for any loss, injury, damage of property occurring in the repair or replacement process due to incorrect use or misinterpretation of the provided information.

AUTODOC shall not be liable for any possible mistakes and uncertainties in this guide. The information provided is for information purposes only and cannot replace advice from specialists.

AUTODOC shall not be liable for incorrect or hazardous usage of equipment, tools and car parts. AUTODOC strongly recommends to be careful and observe the safety rules when performing repair or replacement works. Remember: usage of low quality auto parts does not guarantee you the appropriate level of road safety.

© Copyright 2021 – All the contents of this website, in particular texts, photographs and graphics, are protected by copyright. All rights, including reproduction, publication, editing and translation rights, are reserved by AUTODOC GmbH.

CLUB.AUTODOC.CO.UK 5-5